
BROWN V. BOARD YEARS OF EDUCATION LATER 1954-2014





pre-school children

While black students represent 18% of children enrolled in preschool, they represent 48% of all preschool children receiving more than one out-of-school suspension.

ENROLLMENT

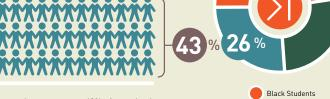


more than one

out-of-school suspension

SUSPENSIONS





In comparison, white students represent 43% of preschool enrollment but 26% of preschool children receiving more than one out-of-school suspension.



three times

the suspensions and expulsions



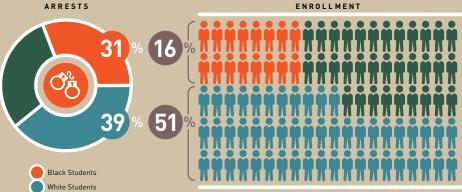
Black students are suspended and expelled at a rate three times greater than their white peers.



school-related

arrests

While black students represent 16% of student enrollment, they represent 31% of students subjected to a school-related arrest. In comparison, white students represent 51% of enrollment and 39% of those arrested.



Students with disabilities (served by IDEA) represent a quarter of students arrested and referred to law enforcement, even though they are only 12% of the overall student population.



Other Students

More than 25% of boys of color with disabilities receive an out-of-school suspension.



more than 25%

out-of-school suspension



© 2014 Anti-Defamation League